




Patent Pending

TSUBAKI Surface Treated Neptune[™] Chain

Computes with Rolls



Philosophy

One hundred years of fundamental technology, and the endless pursuit of new value.

Tsubakimoto Chain has worked tirelessly on improving chain performance since our founding in 1917. We were the first Japanese factory to be accredited by Japan Industrial Standards (JIS) for roller chain in 1953. We dubbed that roller chain our first generation chain, and every decade since we have made major leaps in performance up to the 2006 launch of our G7 Series, the world's highest quality roller chain. To celebrate our 100th anniversary, we will be launching our next generation G8 Series, the next evolution of our chain line.

History of RS Roller Chain

1917	Founding	
1953	612 Series	JIS accredited
1964	NA Series	2x kW ratings
1969	53 Series	15% higher tensile strength, global quality
1976	60 Series	7% higher tensile strength, 25% higher kW ratings, world's top quality
1985	70 Series	2x wear life, less initial elongation
1995	80 Series	M-type connecting link provides 25% higher kW ratings, wear increased 30%
2006	G7 Series	33% increased kW ratings, 2x wear life
2009	G7-EX Series	Expanded G7 size range
2016	G8 Series	Centennial model

As a manufacturing company, Tsubakimoto Chain continues to develop products that adapt to global needs with a century of chain manufacturing know-how and contribute to energy savings, labor savings, and better efficiency around the world.

eonardo da Vinci, founder of the roller chain (1452-1519)

Leonardo da Vinci, the genius of the Renaissance, devised the prototype of a roller chain that today is widely used as a drive chain. His foresight and advanced ideas are revealed in his notebooks, which contain sketches of an object that looks remarkably like a modern chain. The photo shows a portrait of da Vinci, made entirely out of link plates, on display in the main lobby of Tsubakimoto Chain's Kyotanabe Plant.

The Start of a New Era



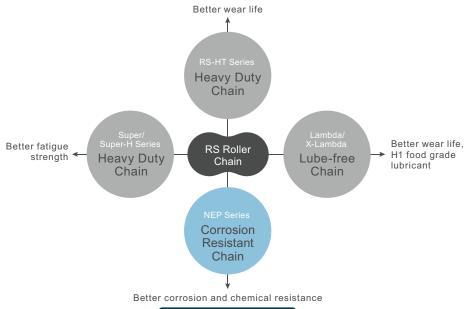
100th Anniversary Model

TSUBAKI G8 SERIES



The rebirth of the drive chain, with improved quality and performance.

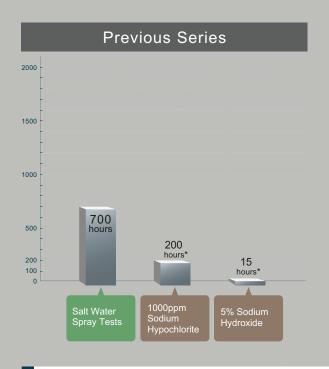
PRODUCT MAP

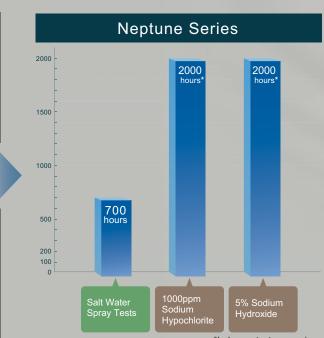


Tough against water and alkalis

Corrosion Resistant Chain

NEPTUNE





*In-house test comparison

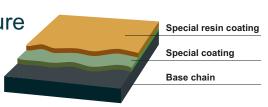
Superb Corrosion Resistance

	Corrosion Resistance	Chemical Resistance						
	Salt water spray tests*	1000ppm sodium hypochlorite	5% sodium hydroxide					
Neptune	700 hours	2000 hours	2000 hours					
Previous series	700 hours	200 hours	15 hours					

*Salt water spray tests in accordance with JIS-Z-2371.

New Surface Treatment Structure

Combines Tsubaki's uniquely developed special coating and special resin coating for superb corrosion (rust) and chemical resistance.





Lower Environmental Load

Neptune chains use no harmful hexavalent chromium in their corrosion resistant surface treatment, nor any other hazardous substances such as lead, cadmium, mercury, or arsenic. Neptune chains are RoHS compliant.



RoHS

RoHS is a directive issued by the European Union limiting the use of specified hazardous substances in electronics or electrical equipment.

No Strength Reduction

Uses a special treatment process that does not affect chain strength (part hardness). Neptune chains have the same tensile strength and allowable load as our standard roller chains.

Unit: kN{kgf}

	Standard	Neptune Series	With Hexavalent Chromium	NP Series	SS Series Stainless Steel
Min. tensile strength	17.7 {1800}	17.7 {1800}	16.6* {1690}	17.7 {1800}	_
Max. allowable load	3.63 {370}	3.63 {370}	_	3.04 {310}	0.44 {45}

Ref.: For RS40 size drive chain *Ave. competitor tensile strength

And Much, Much More

Contact a Tsubaki representative regarding:

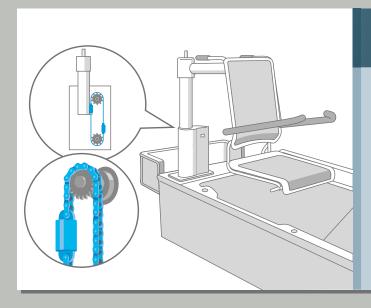
- Corrosion resistance to other chemicals besides alkalis.
- Surface treatments providing corrosion resistance for sizes not covered by Neptune. (Please note that these surface treatments will not have chemical resistance.)
 (See pgs. 7 − 11 for Neptune chain sizes.)

Notes from the Developer



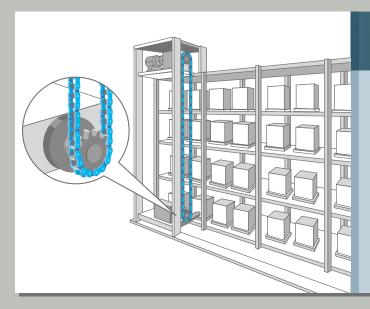
It was extremely difficult developing both the corrosion (rust) resistance and chemical resistance that Neptune chains required. Increasing the chemical resistance would decrease the corrosion resistance, and vice versa. I had to first select different materials and evaluate different combinations and surface treatment structures countless times. Then I evaluated 230 different combinations before finally developing a unique resin coating that gives Neptune Series vastly improved resistance to alkaline chemicals often used in food processing equipment and wash-down processes.

Applications



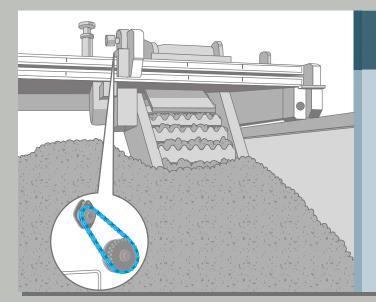
Nursing Bath

A stainless steel chain that would satisfy the required performance would be too big to fit in the space provided, so the user chose a Neptune chain, which has the same strength as steel chain. Slight amounts of detergent and other chemicals are used in the bath, so Neptune provided a much longer service life than steel chains.




Automated Warehouse

Used on a stacker crane for mushroom cultivation in a high temperature, high humidity environment. Standard chain quickly corroded and suffered wear, while the required stainless steel chain would be too big, so the user chose Neptune.



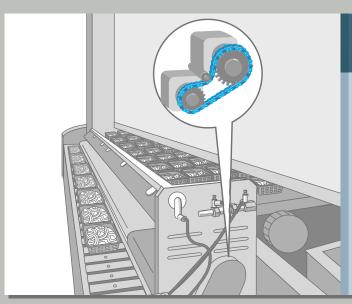
Raw Garbage Agitator

This equipment turns raw garbage into compost. The agitator, travel section, and drive of the equipment all use chain, but the corrosive environment (ammonia gas, etc.) degrades steel chain and shortens its service life. Switching to Neptune has doubled the wear life.



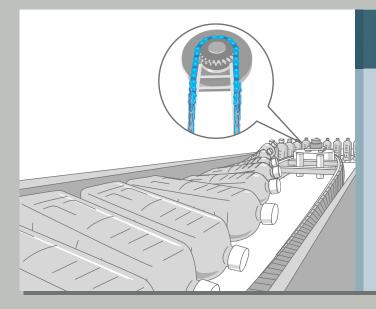
Spiral Conveyor

The center of the spiral conveyor rotates and lifts or lowers the conveyed goods. These conveyors are used in high and low temperatures, in contact with water or steam, in contact with chemicals, and many other environments. The drive requires a high tensile strength that stainless steel chains cannot provide. Neptune chain, with its corrosion and chemical resistance, solves this problem.



Frozen Noodle Conveyor

This conveyor conveys food, so there is always a wash-down when different products are conveyed or at the end of operations. Chemicals are used during this wash-down, so we proposed Neptune with its corrosion and chemical resistance. The chain in the drive section is covered, but cleaning water and chemicals sometimes splash on the cover – with Neptune, the user can use their chain worry free.

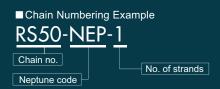


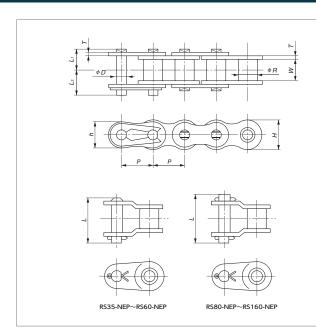
PET Bottle Sterilizer

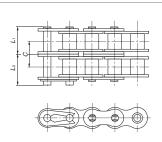
Sterilizes PET bottles. The conveying area uses a special chain that is regularly in contact with water. The customer uses Neptune chain to prevent rusting.

Specifications and Drawings

Neptune Drive Chain







■Connecting link: Spring clip: RS35-NEP – RS60-NEP Cotter pin: RS80-NEP - RS160-NEP *Riveting is standard on all Neptune chains.

TOURAL		Roller Dia.	Inner Width		Plate				Pin			Transverse	
TSUBAKI Chain Number	Pitch	(Bushing Dia.)	of Inner Link	Thickness	Height	Height	Diameter				Offset Pin Length	Pitch	
GHAITTVAITIBOI	Р	R	W	T	Н	h	D	L1+L2	L ₁	L ₂	L	С	
RS35-NEP-1	9.525	(5.08)	4.78	1.25	9.0	7.8	3.59	12. <i>7</i>	5.85	6.85	13.5	-	
RS40-NEP-1	12.70	7.92	7.95	1.5	12.0	10.4	3.97	18.2	8.25	9.95	18.2	-	
RS40-NEP-2	12.70	7.92	7.93	1.3	12.0	10.4	3.97	32.6	15.45	17.15	33.5	14.4	
RS50-NEP-1	15.875	10.17	0.50	2.0	15.0	12.0	5.00	22.3	10.3	12.0	22.6	-	
RS50-NEP-2	13.673	10.16	9.53	2.0	15.0	13.0	5.09	40.5	19.35	21.15	41.8	18.1	
RS60-NEP-1	10.05	11.01	12.70	2.4	18.1	15.6	5.96	27.6	12.85	14.75	28.2	-	
RS60-NEP-2	19.05	19.05 11.91	11.91	12.70	2.4	18.1	13.0	5.90	50.5	24.25	26.25	52.6	22.8
RS80-NEP-1	25.40	15.00	15.00	2.0	24.1	20.0	7.04	35.5	16.25	19.25	38.2	-	
RS80-NEP-2	25.40	15.88	15.88	3.2	24.1	20.8	7.94	64.8	30.9	33.9	67.5	29.3	
RS100-NEP-1	21.75	10.05	10.05	4.0	20.1	24.0	0.54	42.6	19.75	22.85	45.7	-	
RS100-NEP-2	31.75	19.05	19.05	4.0	30.1	26.0	9.54	78.5	37.7	40.8	81.5	35.8	
RS120-NEP-1	38.10	22.23	25.40	4.8	36.2	31.2	11.11	53.8	24.9	28.9	57.8	-	
RS140-NEP-1	44.45	25.40	25.40	5.6	42.2	36.4	12.71	58.6	26.9	31.7	63.4	-	
RS160-NEP-1	50.80	28.58	31.75	6.4	48.2	41.6	14.29	68.7	31.85	36.85	73.6	-	

TSUBAKI Chain Number	Minimum Tensile Strength kN{kgf}	Maximum Allowable Load kN{kgf}	Approximate Mass kg/m	Links per Unit
RS35-NEP-1	9.81{ 1000}	2.16 { 220}	0.33	320
RS40-NEP-1	17.7 { 1800}	3.63 { 370}	0.64	240
RS40-NEP-2	35.3 { 3600}	6.18 { 630}	1.27	240
RS50-NEP-1	28.4 { 2900}	6.37 { 650}	1.04	192
RS50-NEP-2	56.9 { 5800}	10.7 {1100}	2.07	192
RS60-NEP-1	40.2 { 4100}	8.83 { 900}	1.53	140
RS60-NEP-2	80.4 { 8200}	15.0 {1530}	3.04	160
RS80-NEP-1	71.6 { 7300}	14.7 {1500}	2.66	120
RS80-NEP-2	143 {14600}	25.0 {2550}	5.27	120
RS100-NEP-1	107 {10900}	22.6 {2300}	3.99	04
RS100-NEP-2	214 {21800}	38.3 {3910}	7.85	96
RS120-NEP-1	148 {15100}	30.4 {3100}	5.93	80
RS140-NEP-1	193 {19700}	40.2 {4100}	7.49	68
RS160-NEP-1	255 {26000}	53.0 {5400}	10.10	60

- 1. Maximum allowable load is 65% of the above values when using a one-pitch offset link.

- 2. RS35-NEP is a bushed chain.
 3. Multi-strand RS35-NEP is not available.
 4. Models in bold are stock items. All other models are made-to-order.
- 5. 2-pitch offset links are not available.

■Operating Temperature Range:

-10°C - 150°C (Use a high temperature lubricant when using above 60°C. Contact a Tsubaki representative when using in temperatures beyond the ranges given.)

■Selection/Handling

Refer to the Tsubaki Drive Chains & Sprockets catalog for information on selection and handling.

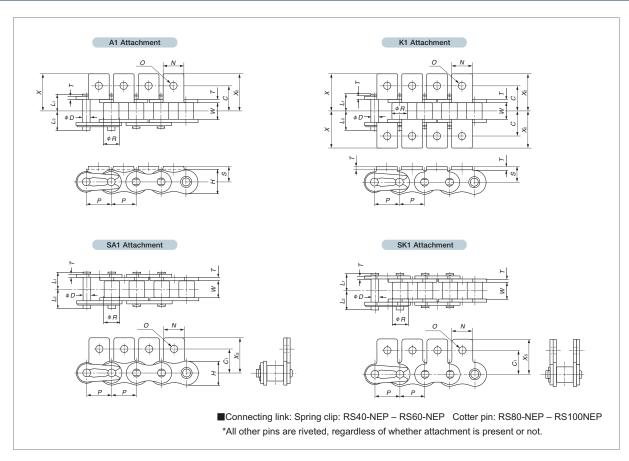
■Precautions in Use

- Galvanic corrosion may occur when steel chains are used with stainless steel sprockets, promoting premature wear.
 Avoid mutual contact as much as possible. In-house tests have shown that the middle links of multi-strand chains have slightly less corrosion resistance than with
- single-strand chains.

 Uses a different surface treatment than other parts in order to reduce the size of film flakes during roller engagement or sliding.
- Do not use if there is a risk that the chain will come into direct contact with food, or if film flakes or wear debris will mix in with food. Install a cover when using in non-food environments where film flakes and wear dust will be problems, or contact a Tsubaki representative regarding chain selection.

Neptune **RS Attachment Chain**





T01/17/1/		Roller	Inner Width	Pla	ite	Pin			Minimum	Maximum	Approximate
TSUBAKI Chain Number	Pitch	Diameter	of Inner Link	Thickness	Height	Diameter			Tensile Strength	Allowable Load	Mass
Chair Number	Р	R	W	T	Н	D	L ₁	L ₂	kN{kgf}	kN{kgf}	kg/m
RS40-NEP	12.70	7.92	7.95	1.5	12.0	3.97	8.25	9.95	14.7 {1500}	2.65 { 270}	0.64
RS50-NEP	15.875	10.16	9.53	2.0	15.0	5.09	10.3	12.0	23.5 {2400}	4.31 { 440}	1.04
RS60-NEP	19.05	11.91	12.70	2.4	18.1	5.96	12.85	14.75	35.3 {3600}	6.28 { 640}	1.53
RS80-NEP	25.40	15.88	15.88	3.2	24.1	7.94	16.25	19.25	60.8 (6200)	10.7 {1090}	2.66
RS100-NEP	31.75	19.05	19.05	4.0	30.1	9.54	19.75	22.85	93.2 {9500}	17.1 {1740}	3.99

TSUBAKI				Attach	nments					Attachment g	Links per Unit
Chain Number	С	C ₁	N	0	S	X	X2	X2	A/SA Attachments	K/SK Attachments	
RS40-NEP	12.7	12.7	9.5	3.6	8.0	1 <i>7</i> .8	17.8	17.40	0.002	0.004	240
RS50-NEP	15.9	15.9	12.7	5.2	10.3	23.4	23.4	23.05	0.003	0.006	192
RS60-NEP	19.05	18.3	15.9	5.2	11.9	28.2	28.2	26.85	0.007	0.014	160
RS80-NEP	25.4	24.6	19.1	6.8	15.9	36.6	36.6	35.45	0.013	0.026	120
RS100-NEP	31.75	31.8	25.4	8.7	19.8	44.9	44.9	44.00	0.026	0.052	96

All models made-to-order.
 O is marginally smaller.

■Operating Temperature Range:

-10°C - 150°C (Use a high temperature lubricant when using above 60°C. Contact a Tsubaki representative when using in temperatures beyond the ranges given.)

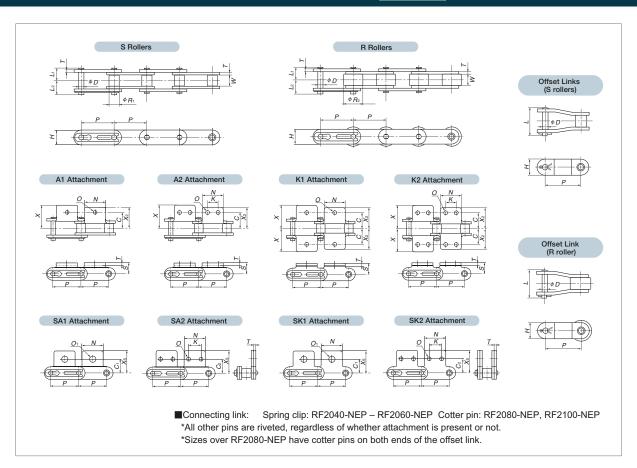
Refer to the Tsubaki Small Size Conveyor Chain catalog for information on selection and handling.

- Galvanic corrosion may occur when steel chains are used with stainless steel sprockets, promoting premature wear. Avoid mutual contact as much
 as possible. In-house tests have shown that the middle links of multi-strand chains have slightly less corrosion resistance than with single-strand
- as possible. In Figure 1886 1887 8188 8188 818

Specifications and Drawings

Neptune Double Pitch Chain

■Chain Numbering Example RF2050R-NEP-1L A2 Chain size Att. type Roller type S·R Att. spacing Neptune code



		D ::	Roller Dia. Inner Width Plate Pin			Approximate	Mass kg/m	Minimum Tensile	Maximum							
TSUBAKI Chain Number		Roller Type	Pitch	S Roller	R Roller	of Inner Link	Thickness	Height	Dia.			Offset Pin Length	C Dollar	D Dollar	Strength	Allowable Load
Chair Nun	ibei	Турс	P	R ₁	R ₂	W	T	Н	D	L ₁	L ₂	L	S Roller	R Roller	kN{kgf}	kN{kgf}
RF2040-N	1EP		25.40	7.92	15.88	7.95	1.5	12.0	3.97	8.25	9.95	18.2	0.51	0.87	14.7 {1500}	2.65 { 270}
RF2050-N	1EP		31.75	10.16	19.05	9.53	2.0	15.0	5.09	10.30	12.0	22.6	0.84	1.30	23.5 {2400}	4.31 { 440}
RF2060-N	1EP	S, R	38.10	11.91	22.23	12.70	3.2	17.2	5.96	14.55	16.55	31.5	1.51	2.19	35.3 {3600}	6.28 { 640}
RF2080-N	1EP		50.80	15.88	28.58	15.88	4.0	23.0	7.94	18.30	20.90	41.9	2.41	3.52	60.8 (6200)	10.7 {1090}
RF2100-N	1EP	63.50	19.05	39.69	19.05	4.8	28.6	9.54	21.80	24.50	49.0	3.54	5.80	93.2 {9500}	17.1 {1740}	

	TSUBAKI Chain Number RF2040-NEP RF2050-NEP						Attach	ments						Mass per / k	Links per Unit	
		С	C1	C2	К	N	0	<i>O</i> ₁	S	Τ	X	X2	Xs	A/SA Attachment	K/SK Attachment	per oriit
Ì	RF2040-NEP	12.7	11.1	13.6	9.5	19.1	3.6	5.2	9.1	1.5	19.3	17.6	19.8	0.003	0.006	120
	RF2050-NEP	15.9	14.3	15.9	11.9	23.8	5.2	6.8	11.1	2.0	24.2	22.0	24.6	0.006	0.012	96
Ī	RF2060-NEP	21.45	17.5	19.1	14.3	28.6	5.2	8.7	14.7	3.2	31.5	28.2	30.6	0.017	0.034	80
Ī	RF2080-NEP	27.8	22.2	25.4	19.1	38.1	6.8	10.3	19.1	4.0	40.7	36.6	40.5	0.032	0.064	60
ĺ	RF2100-NEP	33.35	28.6	31.8	23.8	47.6	8.7	14.3	23.4	4.8	49.9	44.9	50.4	0.060	0.120	48

■Operating Temperature Range:

-10°C - 150°C (Use a high temperature lubricant when using above 60°C. Contact a Tsubaki representative when using in temperatures beyond the ranges given.)

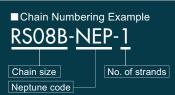
■Selection/Handling

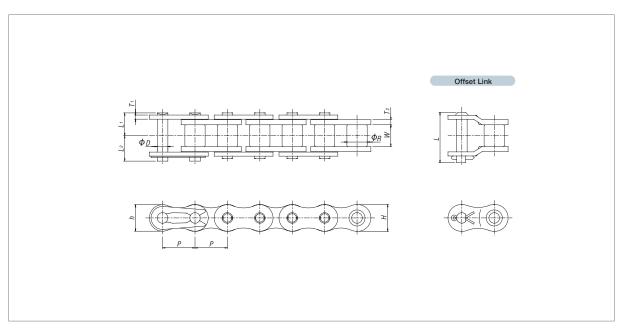
Refer to the Tsubaki Small Size Conveyor Chain catalog for information on selection and handling.

- Galvanic corrosion may occur when steel chains are used with stainless steel sprockets, promoting premature wear. Avoid mutual contact as much as possible. In-house tests have shown that the middle links of multi-strand chains have slightly less corrosion resistance than with single-strand chains.
 Uses a different surface treatment than other parts in order to reduce the size of film flakes during roller engagement or sliding.
 Do not use if there is a risk that the chain will come into direct contact with food, or if film flakes or wear debris will mix in with food. Install a cover when using in non-food environments where film flakes and wear dust will be problems, or contact a Tsubaki representative regarding chain selection.

All models made-to-order.
 O, O1 dimensions are marginally smaller.

Neptune BS/DIN Drive Chain





T01/D 11/		Roller Dia.	Inner Width		Pla	ite				Pin			Transverse
TSUBAKI Chain Number	Pitch	(Bushing Dia.)	of Inner Link	Thickness	Thickness	Height	Height	Diameter				Offset Pin Length	Pitch
Onaimidinbei	Р	R	W	<i>T</i> ₁	T ₂	Н	h	D	L1+L2	L ₁	L2	L	С
RF06B-NEP-1	9.525	6.35	5.72	1.0	1.3	8.2	8.2	3.27	13.8	6.1	7.7	15.1	-
RS08B-NEP-1	12.70	8.51	7.75	1.6	1.6	11.8	10.4	4.45	18.4	8.4	10.0	18.6	-
RS08B-NEP-2	12.70	0.31	7.73	1.0	1.0	11.0	10.4	4.45	32.2	15.3	16.9	34.5	13.92
RS10B-NEP-1	15.875	10.16	9.65	1.5	1.5	14.7	13.7	5.08	20.8	9.55	11.25	20.8	-
RS10B-NEP-2	15.8/5	10.16	9.03	1.5	1.5	14./	13./	3.06	37.4	17.85	19.55	39.4	16.59
RS12B-NEP-1	19.05	12.07	11.68	1.8	1.8	16.1	16.1	5.72	24.1	11.1	13.0	24.4	-
RS12B-NEP-2	19.05	12.07	11.08	1.8	1.8	10.1	10.1	3.72	43.6	20.85	22.75	45.9	19.46
RS16B-NEP-1	25.40	15.88	17.02	3.2	4.0	21.0	21.0	8.28	37.7	17.75	19.95	41.1	-
RS16B-NEP-2	25.40	13.88	17.02	3.2	4.0	21.0	21.0	0.20	69.3	33.55	35.75	75.2	31.88
RS20B-NEP-1	31.75	19.05	19.56	3.4	4.4	26.0	26.0	10.19	43.0	19.9	23.1	46.6	-
RS20B-NEP-2	31./3	19.05	19.30	3.4	4.4	20.0	20.0	10.19	79.7	38.25	41.45	84.6	36.45
RS24B-NEP-1	38.10	25.40	25.4	5.6	6.0	33.4	31.2	14.63	58.5	26.65	31.85	61.7	-
RS28B-NEP-1	44.45	27.94	30.99	6.3	7.5	36.4	36.4	15.90	69.9	32.45	37.45	74.4	-
RS32B-NEP-1	50.80	29.21	30.99	6.3	7.0	42.2	41.6	1 <i>7</i> .81	69.8	32.1	37.7	73.3	-

TSUBAKI Chain Number	Minimum Tensile Strength kN{kgf}	Maximum Allowable Load kN{kgf}	Approximate Mass kg/m	Links per Unit
RF06B-NEP-1	9.0 { 920}	1.95 { 199}	0.39	320
RS08B-NEP-1	19.0 { 1930}	3.80 { 387}	0.70	0.40
RS08B-NEP-2	32.0 { 3260}	6.46 { 659}	1.35	240
RS10B-NEP-1	23.0 { 2340}	4.52 { 461}	0.95	192
RS10B-NEP-2	44.5 { 4540}	7.68 { 783}	1.85	192
RS12B-NEP-1	31.0 { 3160}	5.28 { 538}	1.25	1/0
RS12B-NEP-2	61.0 { 6220}	8.98 { 916}	2.50	160
RS16B-NEP-1	70.0 { 7100}	13.1 {1340}	2.70	120
RS16B-NEP-2	128 {13000}	22.3 {2270}	5.40	120
RS20B-NEP-1	98.1 {10000}	18.4 {1880}	3.85	0/
RS20B-NEP-2	197 {20100}	31.3 {3190}	7.65	96
RS24B-NEP-1	167 {17000}	27.1 {2760}	7.45	80
RS28B-NEP-1	200 {20400}	37.5 {3820}	9.45	68
RS32B-NEP-1	255 {26000}	41.0 {4180}	10.25	60

Maximum allowable load is 65% of the above values when using a one-pitch offset link.
 2. 2POL is not available.

■Operating Temperature Range:

-10°C - 150°C (Use a high temperature lubricant when using above 60°C. Contact a Tsubaki representative when using in temperatures beyond the ranges given.)

■Selection/Handling

Refer to the Tsubaki Drive Chains & Sprockets catalog for information on selection and handling.

■Precautions in Use

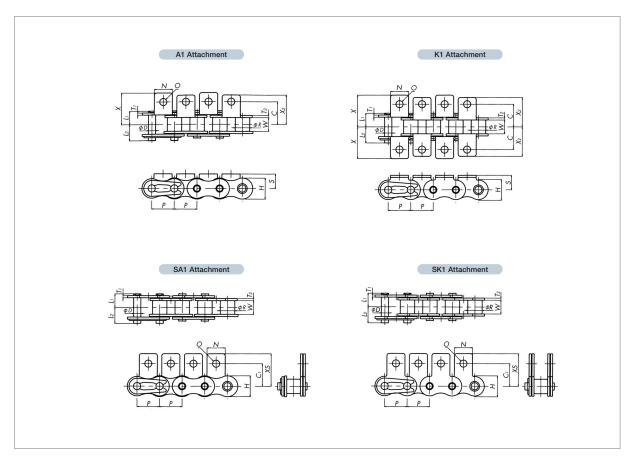
- Galvanic corrosion may occur when steel chains are used with stainless steel sprockets, promoting premature wear. Avoid mutual contact as much as possible. In-house tests have shown that the middle links of multi-strand chains have slightly less corrosion resistance than with single-strand chains.

 Uses a different surface treatment than other parts in order to reduce the size of film flakes during roller engagement or sliding.
- sliding.
 Do not use if there is a risk that the chain will come into direct contact with food, or if film flakes or wear debris will mix in with food. Install a cover when using in non-food environments where film flakes and wear dust will be problems, or contact a Tsubaki representative regarding chain selection.

Specifications and Drawings

Neptune BS/DIN Attachment Chain





	TOURAL		Roller	Inner Width		Pla	ate			Pin		Minimum	Approximate
	TSUBAKI Chain Number	Pitch	Diameter	of Inner Link	Thickness	Thickness	Height	Height	Diameter			Tensile Strength	Mass
	OrialiTNuTibel	Р	R	W	<i>T</i> ₁	T ₂	Н	h	D	L ₁	L ₂	kN{kgf}	kg/m
Ì	RS08B-NEP	12.70	8.51	7.75	1.6	1.6	11.8	10.4	4.45	8.4	10.0	12.9 {1320}	0.70
Ī	RS10B-NEP	15.875	10.16	9.65	1.5	1.5	14.7	13.7	5.08	9.55	11.25	15.7 {1600}	0.95
Ī	RS12B-NEP	19.05	12.07	11.68	1.8	1.8	16.1	16.1	5.72	11.1	13.0	22.1 {2250}	1.25
Ī	RS16B-NEP	25.40	15.88	17.02	4.0	3.2	21.0	21.0	8.28	17.75	19.95	56.2 {5730}	2.70

TSUBAKI	Attachments								Mass per Attachment kg		Links per Unit
Chain Number	С	C ₁	N	0	S	X	X2	XS	A/SA Attachments	K/KA Attachments	5
RS08B-NEP	11.9	12.7	11.4	4.2	8.9	19.05	17.15	19.3	0.002	0.004	240
RS10B-NEP	15.9	15.9	12.7	5.0	10.2	22.25	20.6	22.9	0.003	0.006	192
RS12B-NEP	19.05	22.2	16.5	<i>7</i> .1	13.5	29.85	27.8	32.05	0.006	0.012	160
RS16B-NEP	23.8	23.9	24.3	6.7	15.2	37.35	34.4	34.1	0.014	0.028	120

■Operating Temperature Range:

-10°C - 150°C (Use a high temperature lubricant when using above 60°C. Contact a Tsubaki representative when using in temperatures beyond the ranges given.)

■Selection/Handling

Refer to the Tsubaki Small Size Conveyor Chain catalog for information on selection and handling.

■Precautions in Use

- Galvanic corrosion may occur when steel chains are used with stainless steel sprockets, promoting premature wear. Avoid mutual contact as much as possible. In-house tests have shown that the middle links of multi-strand chains have slightly less corrosion resistance than with single-strand
- as possible. In Flouse tests have shown that a series of film flakes during roller engagement or sliding.

 Uses a different surface treatment than other parts in order to reduce the size of film flakes during roller engagement or sliding.

 Do not use if there is a risk that the chain will come into direct contact with food, or if film flakes or wear debris will mix in with food. Install a cover when using in non-food environments where film flakes and wear dust will be problems, or contact a Tsubaki representative regarding chain

All models made-to-order.
 O is marginally smaller.

Chain Inquiry Form

C	ompany name:						
Y	our name:	Dat	e:				
Tel: Fax:							
*F	ill in $1-3$ if you have already determined this information.						
1	Chain no:	of teeth:					
3	No. of links:	4 New	Rep	lacement	(circle one)		
5	Application: (drive hanging conveyance)	6 Equip	oment:				
7	Layout diagram (use a separate sheet if necessary)						
8		e dust pres		No			
9	Corrosive liquids or gases present? Yes No *If "Yes	s," fill in the f	following.				
		centration:		рН			

MEMO	

For Your Safety When Using the Chain



Warning

To avoid danger, observe the following rules.

- Do not use chain or chain accessories for any purpose other than their originally intended use.
- Never perform additional work on chain.
 - ·Do not anneal any chain parts.
 - ·Do not clean chain with acids or alkalis. These may cause cracking.
 - Never attempt to electroplate chain or chain parts. This may cause hydrogen embrittlement.
 - ·Do not weld chain. Heating effects will cause weakening and cracking.
- ·When a torch is used to heat or cut chain, remove the links on each side and do not reuse them.
- When replacing a worn or damaged part, do not replace just the worn or damaged part. Replace all parts with new parts.
- If a material that causes hydrogen embrittlement (acid, strong alkali, battery fluid, etc.) comes in contact with the chain, immediately stop using the chain and replace it with new chain.
- When using chain in a lifting device, set up a safety barrier and do not allow anyone to go under the equipment.
- Always install safety equipment (safety covers, etc.) on chain and sprockets.
- Strictly observe the general guidelines listed in Section 1, Chapter 1, 2nd Edition of the Japanese Occupational Safety and Health Regulations as well as rules and regulations concerning occupational safety and health in your region/country.
- When installing, removing, inspecting, maintaining and oiling chain,
 - Perform the work as instructed in the manual, catalog or other documentation that was provided with the product.
 - ·Before starting work, turn off the power switch and take measures to prevent it from being turned on accidentally.
 - ·Secure the chain and parts to prevent them from moving freely.
 - Use a press tool or other special tools to separate or connect chain, and follow the correct procedures.
 - ·Remove and insert pins and rivets in the correct direction.
 - ·Wear clothing and protective gear (safety glasses, gloves, safety shoes, etc.) that are appropriate for the work.
 - ·Only experienced personnel should perform chain replacement.



Caution

To prevent accidents, observe the following rules.

- Understand the structure and specifications of the chain that you are handling.
- Before installing chain, inspect it to make sure no damage occurred during delivery.
- Inspect and maintain chain and sprockets at regular intervals.
- Chain strength varies by manufacturer. Only Tsubaki products should be used when chain is selected using Tsubaki catalogs.
- Minimum tensile strength refers to the failure point when the corresponding load is applied to the chain once and does not refer to the allowable operational load.

Warranty

1. LIMITED WARRANTY

Products manufactured by Seller: (a) conform to the design and specifications, if any, expressly agreed to in writing by Seller; and (b) are free of defects in workmanship and materials at the time of shipment. The warranties set forth in the preceding sentence are exclusive of all other warranties, express or implied, and extend only to Buyer and to no other person. ALL WARRANTIES OF MERCHANTABILITY OR FITNESS FOR A PARTICULAR PURPOSE ARE HEREBY EXCLUDED.

2. NON-RELIANCE

Buyer is not relying upon any advice, representations or warranties (except the warranties expressly set forth above) of Seller, or upon Seller's skill or judgment regarding the Seller's products.

Buyer is solely responsible for the design and specifications of the products, including without limitation, the determination of suitability for Buyer's application of the products.

3. CLAIMS

- (a) Any claim relating to quantity or type shall be made to Seller in writing within 7 days after receipt of the products; any such claim made thereafter shall be barred.
- (b) Any claim under the above-stated Limited Warranty shall be made to Seller in writing within three (3) months after receipt of the products; any such claim made thereafter shall be barred.
- (c) Seller's liability for breach of warranty or otherwise is limited to repair or replacement, at Seller's option, of non-conforming or defective products. Buyer waives all other remedies, including, but not limited to, all rights to consequential, special or incidental damages, including,

- but not limited to, damages resulting from personal injury, death or damage to or loss of use of property.
- (d)Repair, alteration, neglect or misuse of the products shall void all applicable warranties.

4. INDEMNIFICATION

Buyer will indemnify, defend and hold Seller harmless from all loss, liability, damage and expense, including attorneys' fees, arising out of any claim (a) for infringement of any patent, trademark, copyright, misappropriation of trade secrets, unfair competition or similar charge by any products supplied by Seller in accordance with the design or specifications furnished by Buyer, or (b) arising out of or connected with the products or any items into which the products are incorporated, including, but not limited to, any claim for product liability (whether or not based on negligence or strict liability of Seller), breach of warranty, breach of contract or otherwise.

5. ENTIRE AGREEMENT

These terms and conditions constitute the entire agreement between Buyer and Seller and supersede any inconsistent terms and conditions, whether contained in Buyer's purchase order or otherwise, and whether made heretofore or hereafter.

No statement or writing subsequent to the date hereof which purports to modify or add to the terms and conditions hereof shall be binding unless consented to in writing, which makes specific reference hereto, and which has been signed by the party against which enforcement thereof is sought. Seller reserves the right to change these terms and conditions without prior notice.



TSUBAKIMOTO CHAIN CO.

Japan Headquarters +81 6-6441-0011 http://tsubakimoto.com

Global Group Companies

AMERICAS

United States of America
U.S. TSUBAKI POWER TRANSMISSION, LLC
+1 847-459-9500
http://www.ustsubaki.com/
Brazil
TSUBAKI BRASIL EQUIPAMENTOS INDUSTRIAIS LTDA.
+55 11-3253-5656
http://tsubaki.ind.br/
+1 905-676-0400
http://tsubaki.ca/

EUROPE

Netherlands TSUBAKI EUROPE B.V. +31 78-6204000 http://tsubaki.eu/ France KABELSCHLEPP FRANCE S.A.R.L. +33 1-34846365 http://kabelschlepp.fr/ Germany TSUBAKI DEUTSCHLAND GmbH +49 8105-7307100 http://tsubaki.de/ TSUBAKI KABELSCHLEPP GmbH +49 2762-4003-0 http://kabelschlepp.de/ Italy KABELSCHLEPP ITALIA S.R.L. +39 0331-350962 http://kabelschlepp.it/ Russia OOO TSUBAKI KABELSCHLEPP +7 499-4180212 http://kabelschlepp.ru/ United Kingdom TSUBAKIMOTO U.K. LTD. +44 1623-688-700 http://tsubaki.eu/

INDIAN OCEAN RIM

TSUBAKIMOTO SINGAPORE PTE. LTD. +65 6861-0422/3/4 Singapore http://tsubaki.sg/ Australia TSUBAKI AUSTRALIA PTY. LTD. +61 2-9704-2500 http://tsubaki.com.au/ TSUBAKI INDIA POWER TRANSMISSION PTE. LTD. +91 44-4231-5251 India http://tsubaki.sg/ PT. TSUBAKI INDONESIA TRADING +62 21-571-4230/1 http://tsubakimoto.co.id/ Indonesia TSUBAKI POWER TRANSMISSION (MALAYSIA) SDN. BHD. +60 3-7859-8585 http://tsubaki.sg/ Malaysia New Zealand TSUBAKI AUSTRALIA PTY LIMITED - NEW ZEALAND BRANCH +64 275-082-726 http://tsubaki.com.au/ Philippines TSUBAKIMOTO SINGAPORE PTE. LTD. - PHILIPPINES REPRESENTATIVE OFFICE +63 2-464-7129 http://tsubaki.ph/ Thailand TSUBAKIMOTO (THAILAND) CO., LTD. +66 2-262-0667 http://tsubaki.co.th/ TSUBAKIMOTO VIETNAM CO., LTD. http://tsubaki.net.vn/ Vietnam +84 4-6274-1449

EAST ASIA

Korea TSUBAKIMOTO KOREA CO., LTD. +82 2-2183-0311 http://tsubakimoto-tck.co.kr/
Taiwan TAIWAN TSUBAKIMOTO CO. +886 33-293827/8/9 http://tsubakimoto.com.tw/

CHINA

China TSUBAKIMOTO CHAIN (SHANGHAI) CO., LTD. +86 215396-6651/2 http://tsubaki.cn/



The Tsubaki Eco Link logo is used only on products that satisfy the standards for environmental friendliness set by the Tsubaki Group.